Election Commission of India

HUD:

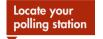
## **IMPORTANT INFORMATION FOR VOTERS**

Search your name on voter list



#### • Visit Website: voterportal.eci.gov.in

- SMS to 1950: ECIPS <space> <EPIC No>
- Use Voter Helpline App





- Visit: voterportal.eci.gov.in
- SMS to 1950:
- ECIPS <space> <EPIC No>
- Use Voter Helpline App





• Use Voter Helpline App

Any election related query



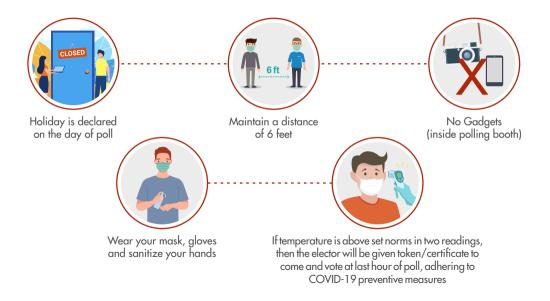
#### • Call Helpline 1950

Use EPIC no. on Voter Helpline App and navigate to your polling booth

To vote you should have your name in the voter list.

## ON POLL DAY

#### ानिके के NO VOTER TO BE LEFT BEHIND)



## **CASTING YOUR VALUABLE VOTE**



**Voter** stands in queue maintaining physical distance



3

1<sup>st</sup> **Polling Officer** checks your name on voter list and your ID proof. Voter to lower facemask for identification

4

-----



**2 Glove** will be provided to the voter



**2<sup>nd</sup> Polling Officer** marks finger nail with indelible ink, gives a slip and takes your signature



#### **5 3<sup>rd</sup> Polling Officer** takes the slip and checks the mark on your finger nail

(7)



After voting on EVM-VVPAT, voter disposes the used glove in a dustbin and sanitizes hands before exit from Polling Station



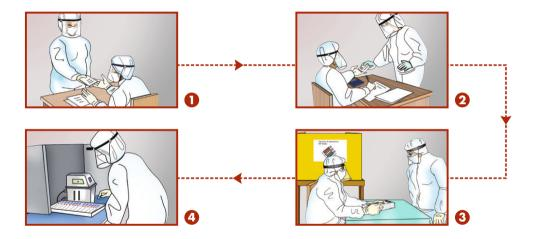
#### 6

**Voter** presses button against chosen candidate to vote on the Electronic Voting Machine (EVM); a red light glows with a beep sound. Voter can check the printed paper slip through glass on VVPAT window



None of the Above (**NOTA**) available as the last option

### **VOTING DURING LAST HOUR OF POLL**



Single voter inside Polling Station wearing PPE kit Electors with COVID-19 related symptoms will vote in the last hour of poll. Everyone in the Polling Booth will be provided PPE kits for their safety.

# SAFE ELECTIONS DURING COVID-19

- Masks, Face shields and Gloves
- Sanitiser, soap and water
- Thermal Scanning of all persons
- Social distancing
- Token system to avoid queues
- Optional Postal Ballot facility





## HOW TO CAST YOUR VOTE USING EVM - VVPAT



#### **1** ENTER THE BOOTH

The Presiding Officer will enable the Ballot Unit while you enter the polling compartment



#### **3** SEE THE LIGHT

The red light against the name/ symbol of chosen candidate will glow with a beep sound



Press the Blue Button on the Ballot Unit against the name/symbol of candidate of your choice



#### **4** VERIFY YOUR VOTE

The VVPAT will display a slip containing Serial Number, Name and Symbol of the chosen candidate

The slip will be visible through the alass for about 7 seconds. Printed slip 6 will not be given to voter

NOTE: If you do not see light glow or hear a beep sound contact the Presiding Officer



# DEO/CEO creative space

#MyVoteMatters PROUD TO BE A VOTER

di

District Election Officer/ District Magistrate Lucknow, Uttar Pradesh

To,

#### We look forward to your comments/slogans/creatives:


# FACILITIES FOR PwDs & SENIOR CITIZENS

















# **OTHER FACILITIES AT POLLING STATION**







Drinking Water



First Aid



Waiting Shed



Toilet

